Corporate Update January 2022 Powering PEOPLE, PARTNERSHIPS AND PASSION.

enison Mines Uranium Development & Exploration

0 0

The Athabasca Basin, Northern Saskatchewan

Cautionary Statements & References



This presentation and the information contained herein is designed to help you understand management's current views, and may not be appropriate for other purposes. This presentation contains information relating to the uranium market, third party and provincial infrastructure, and the plans and availability thereof, derived from third-party publications and reports which Denison believes are reliable but have not been independently verified by the Company.

Certain information contained in this presentation constitutes "forward-looking information", within the meaning of the United States Private Securities Litigation Reform Act of 1995 and similar Canadian legislation concerning the business, operations and financial performance and condition of Denison. Generally, these forward-looking statements can be identified by the use of forward-looking terminology such as "plans", "expects", "budget", "scheduled", "estimates", "forecasts", "intends", "anticipates", or "believes", or the negatives and / or variations of such words and phrases, or state that certain actions, events or results "may", "could", "would", "might" or "will be taken", "occur", "be achieved" or "has the potential to". In particular, this presentation contains forward-looking information pertaining to the results of, and estimates, assumptions and projections provided in, the Wheeler PFS and the Waterbury PEA, including future development methods and plans, market prices, costs and capital expenditures; assumptions regarding Denison's ability to obtain all necessary regulatory approvals to commence development at Wheeler; Denison's approvals to commence development at Wheeler; Denison's ability of services to be provided by third parties. Statements relating to "mineral resources" are deemed to be forward-looking information, as they involve the implied assessment, based on certain estimates and assumptions that the mineral resources described can be profitably produced in the future.

Forward looking statements are based on the opinions and estimates of management as of the date such statements are made, and they are subject to known and unknown risks, uncertainties and other factors that may cause the actual results, level of activity, performance or achievements of Denison to be materially different from those expressed or implied by such forward-looking statements. Denison faces certain risks, including the current and potential impacts of the COVID-19 pandemic, use of mining methods which are novel and untested in the Athabasca basin, the inability to permit or develop its projects as currently planned, the inability to secure sufficient financing to pursue its business objectives, the unpredictability of market prices, events that could materially increase costs, changes in the regulatory environment governing the project lands, and unanticipated claims against title and rights to the project. Denison believes that the expectations reflected in this forward-looking information are reasonable but there can be no assurance that such statements will prove to be accurate and may differ materially from those anticipated in this forward looking information. For a discussion in respect of risks and other factors that could influence forward-looking events, please refer to the "Risk Factors" in Denison's Annual Information Form dated March 26, 2021 available under its profile at www.sedar.com and its Form 40-F available at www.sec.gov/edgar.shtml. These factors are not, and should not be construed as being exhaustive.

Readers should not place undue reliance on forward-looking statements. The forward-looking information contained in this presentation is expressly qualified by this cautionary statement. Any forward-looking information and the assumptions made with respect thereto speaks only to the effective date of this presentation. Denison does not undertake any obligation to publicly update or revise any forward-looking information after such date to conform such information to actual results or to changes in its expectations except as otherwise required by applicable legislation.

Cautionary Note to United States Investors Concerning Estimates of Mineral Resources and Mineral Reserves: This presentation may use terms such as "measured", "indicated" and/or "inferred" mineral resources and "proven" or "probable" mineral reserves, which are terms defined with reference to the guidelines set out in the Canadian Institute of Mining, Metallurgy and Petroleum ("CIM") CIM Definition Standards on Mineral Resources and Mineral Reserves ("CIM Standards"). The Company's descriptions of its projects may not be comparable to similar information made public by U.S. companies subject to the reporting and disclosure requirements under the United States federal securities laws and the rules and regulations thereunder.

Qualified Persons

The disclosure of a scientific or technical nature within this presentation, including the disclosure of mineral resources, mineral reserves, as well as the results of the Wheeler PFS and Waterbury PEA, was reviewed and approved by David Bronkhorst, P.Eng., who is a Qualified Person in accordance with the requirements of NI 43-101.

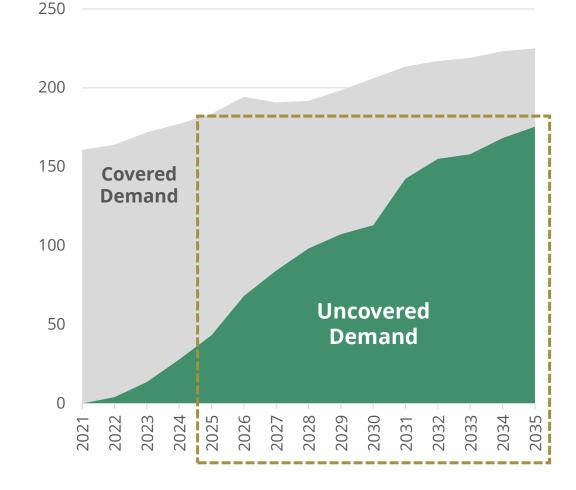
Technical Reports

- For further details regarding the Wheeler River project, please refer to the Company's press release dated September 24, 2018 and the technical report titled "Prefeasibility Study for the Wheeler River Uranium Project, Saskatchewan, Canada" with an effective date of September 24, 2018 ("Wheeler PFS").
- For further details regarding the Waterbury Lake project, please refer to the Company's press release dated November 17, 2020 and the technical report titled "Preliminary Economic Assessment for the The Heldeth Túé (J Zone) Deposit, Waterbury Lake Property, Northern Saskatchewan, Canada" with an effective date of October 30, 2020 ("Waterbury PEA"). The PEA is a preliminary analysis of the potential viability of the Project's mineral resources, and should not be considered the same as a Pre-Feasibility or Feasibility Study, as various factors are preliminary in nature. There is no certainty that the results from the PEA will be realized. Mineral resources are not mineral reserves and do not have demonstrated economic viability. Scheduled tonnes and grade do not represent an estimate of mineral reserves.

For a description of the data verification, assay procedures and the quality assurance program and quality control measures applied by Denison, please see Denison's Annual Information Form dated March 26, 2021. A copy of the foregoing is available on Denison's website and under its profile on SEDAR at www.sedar.com and on EDGAR at www.sec.gov/edgar.shtml.

The Uranium Investment Thesis: Fundamentals progressing towards a positive new uranium cycle

Annual Utility Uranium Requirements ⁽¹⁾ (million pounds U₃O₈ - per UxC Q4'21)



Key Market Themes:

- Demand story is positive now exceeding pre-Fukushima levels + clean-energy transition has identified the critical role of nuclear in battle against climate change
- 2. Curtailment decisions made by uranium producers created a significant primary production deficit
- 3. COVID-19 related supply disruptions accelerated the drawdown of surplus inventories
- 4. Long-term contracts from previous cycle ending with **significant uncovered requirements emerging**
- 5. Sustained period of low prices means project pipeline may be inadequate to deliver new production in time to replace aging mines
- Investor interest in uranium market has increased, with purchasing **physical uranium** gaining in popularity + testing depth of discretionary supplies

NOTES:

(1) Data in this slide has been derived from UxC's Uranium Market Outlook dated Q4'2021, including UxC's estimates of uncovered requirements and the URM "Base Demand No Inventory Build" requirements forecast to estimate covered demand.

Diversified Athabasca Basin asset base with superior development leverage

95%⁽¹⁾

effective interest in Flagship Wheeler River project

PFS stage development project⁽²⁾

Largest undeveloped uranium project in the infrastructure rich eastern Athabasca Basin

Environmental Assessment ("EA") and Feasibility Study initiated⁽³⁾

22.5% interest in Strategic McClean Lake Uranium Mill

Strategic regional asset

+12% of global uranium production

Excess licensed annual capacity

Licenced for expansion of tailings management facility ("TMF")⁽⁴⁾

66.9% interest in Emerging Waterbury Lake project

PEA stage development project⁽⁵⁾

Tthe Heldeth Túé ("THT") deposit (formerly J Zone) highlights potential for future development project pipeline

Participating interests in key developmentstage assets operated by uranium "majors"

Includes 22.5% in McClean Lake (Orano), 25.17% in Midwest (Orano), and an effective 15% in Millennium (Cameco) through 50% ownership of JCU⁽⁶⁾

+280,000 hectares of exploration ground

Aerial view of Denison's 22.5% owned McClean Lake mill facility NOTES: (1) Denison increased its effective interest in Wheeler River as part of the acquisition of 50% of JCU (Canada) Exploration Company, Limited. See Denison's news release

PHOTO:

(2) Refer to the Wheeler River Technical Report titled "Pre-feasibility Study Report for the Wheeler River Uranium Project, Saskatchewan, Canada" dated September 24, 2018.

dated August. 3, 2021.

Penison

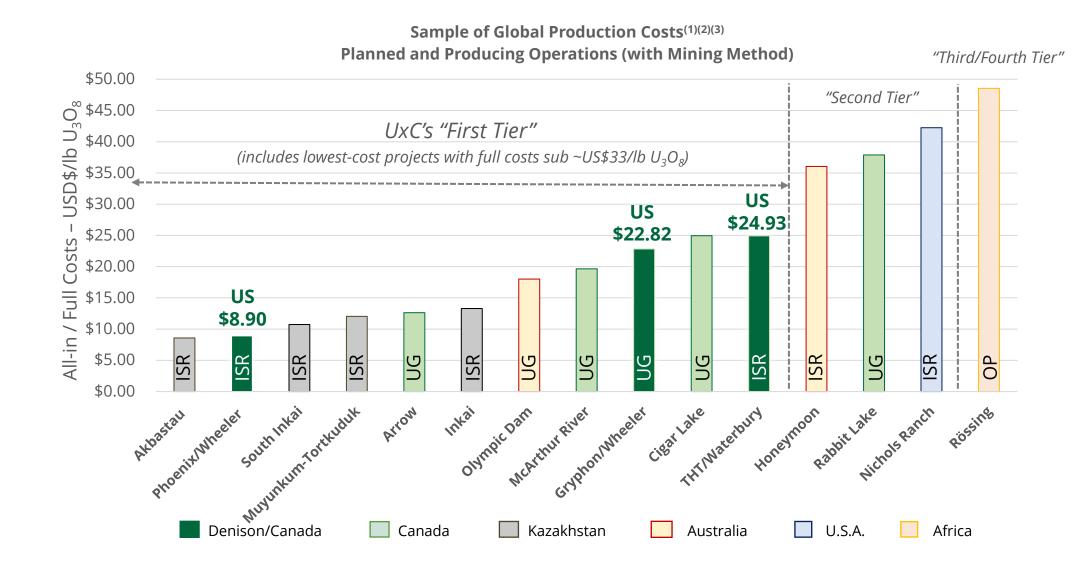
(3) See Denison's news release dated September 22, 2021.

(4) See Denison's news release dated January 19, 2022.

(5) Refer to the Waterbury Lake Technical Report titled "Preliminary Economic Assessment for the Tthe Heldeth Túé (J Zone) Deposit, Waterbury Lake Property, Northern Saskatchewan, Canada" dated October 30, 2020.

(6) See Denison's news release dated August. 3, 2021.

Denison's development portfolio projects: Positioned amongst the lowest all-in cost assets of UxC's First Tier



Penison

NOTES:

(1) Chart data, including all-in costs and UxC's categorization of production cost "tiers", have been derived from UxC's estimates of Worldwide Production Costs from the Uranium Production Cost Study dated August 2021.

(2) For Phoenix and Gryphon, refer to the Wheeler River Technical Report titled "Prefeasibility Study Report for the Wheeler River Uranium Project, Saskatchewan, Canada" dated September 24, 2018.

(3) for THT/Waterbury, refer to the Waterbury Lake Technical Report titled "Preliminary Economic Assessment for the Tthe Heldeth Túé (J Zone) Deposit, Waterbury Lake Property, Northern Saskatchewan, Canada" dated October 30, 2020.



Robust Balance Sheet with +CAD\$200M in working capital and investments⁽¹⁾

2.4M Ibs U_3O_8

in holdings of physical uranium

Market value **~CAD\$131M** (US\$43.00/lb U_3O_8) Acquired at average cost of **US\$29.62/lb U_3O_8**

Long-term holding expected to enhance access to future project financing for flagship Wheeler River⁽²⁾

All material received and held in licenced North American storage facilities (Cameco + ConverDyn)

+100K lbs U₃O₈ delivered Oct. 4th for US\$3M

+CAD\$25M

invested in uranium equities

Significant equity holdings in uranium exploration and development companies, including GoviEx Uranium Inc. ("GoviEx") & Skyharbour Resources Ltd.

Sold 32.5M shares in GoviEx and option to purchase further 32.5M of Denison's shares in GoviEx (at exercise price of CAD\$0.80/share) on October 26th for **CAD\$15.6M** ⁽³⁾



PHOTO:

Packaged U₃O₈ yellowcake at Denison's 22.5% owned McClean Lake mill.

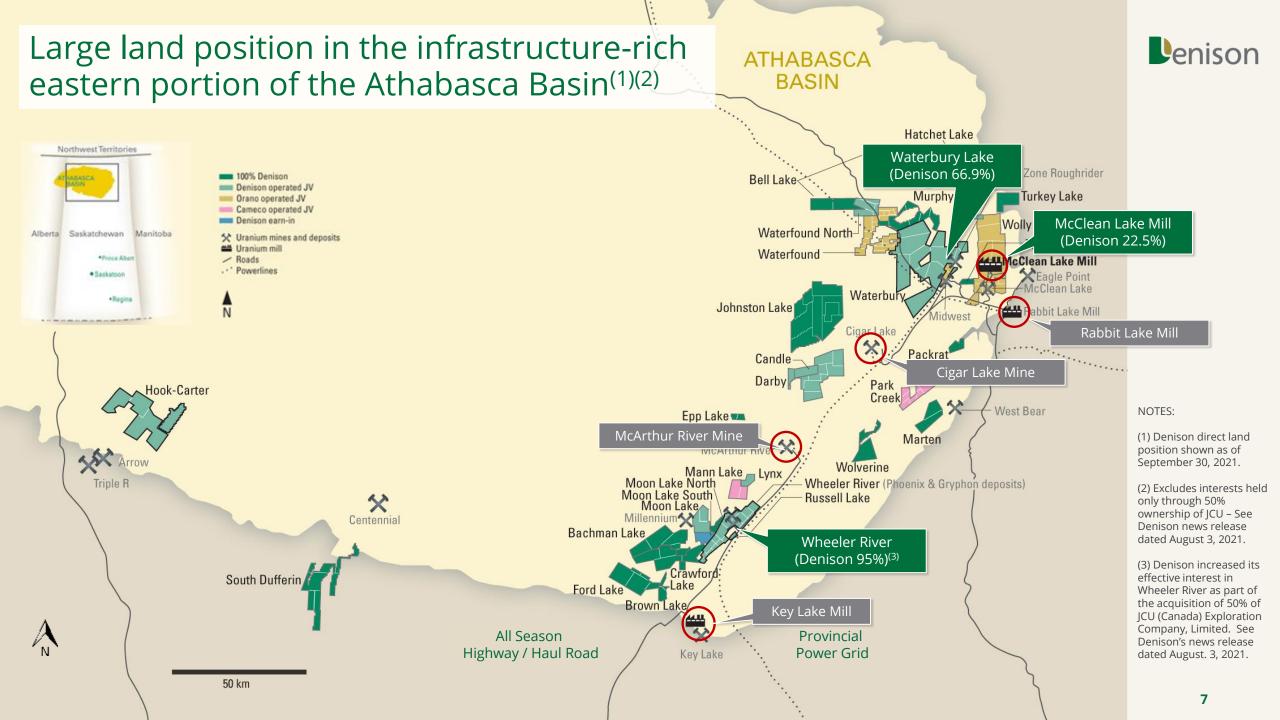
NOTES:

(1) As of September 30, 2021, see Q3'2021 financial statements and MD&A for additional details.

(2) See Denison's news releases dated March 15, 2021, March 22, 2021, and April 1, 2021.

(3) See Denison's news releases dated October 21, 2021 and October 26, 2021.

+CAD\$50M in cash and cash equivalents at Sep. 30, 2021



95% owned flagship Wheeler River development project⁽¹⁾⁽²⁾

Two High-grade uranium deposits

Phoenix – designed as a lowcost In-Situ Recovery ("ISR") operation with on-site processing to finished yellow cake (U₃O₈)

Gryphon – contributes additional low-cost production via conventional underground mining with assumed toll milling at 22.5% Denison owned McClean Lake mill

14-year

Mine Life

109.4M Ibs U₃O₈

combined Probable Reserves (100% basis)

CAD\$322.5M

estimated Initial CAPEX (100% basis)

NI 43-101

compliant Pre-Feasibility Study completed in 2018 considers staged development plan⁽¹⁾

Located within the boundaries of Treaty 10

in the traditional territory of English River First Nation and in the homeland of the Métis **11,720** hectares of prospective ground over 19 claims



Installation of largediameter commercial scale ISR test wells at Phoenix during 2021.

LINKS:

<u>Wheeler River Project</u> <u>Video on Vimeo</u>

Wheeler River Project Page on Denison Website

NOTES:

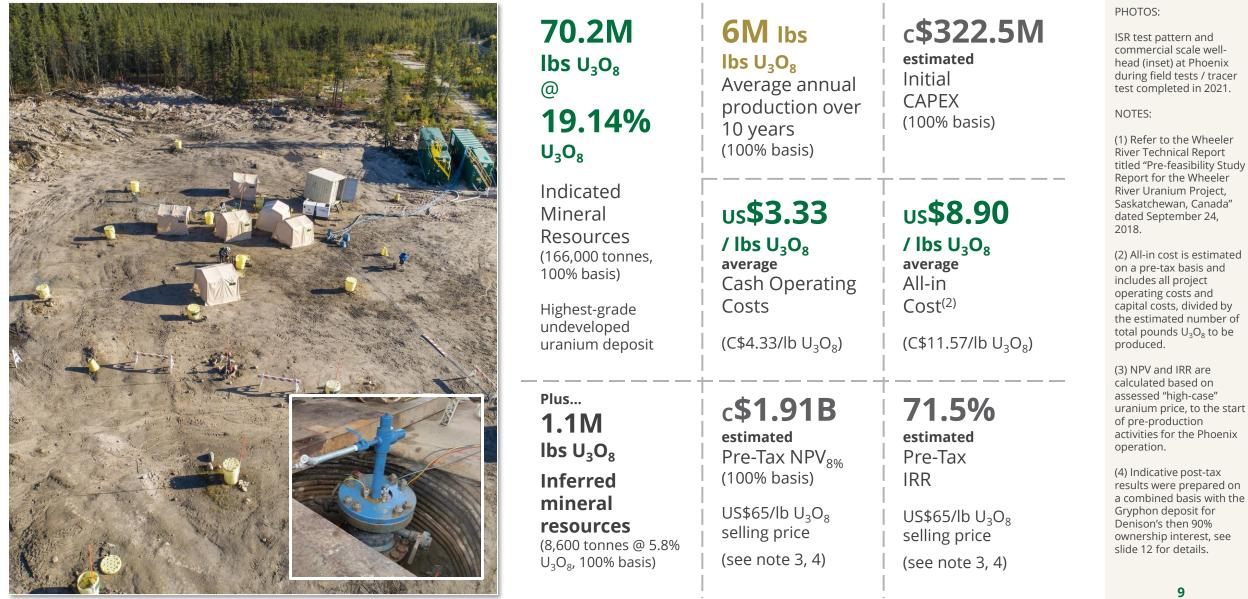
(1) Refer to the Wheeler River Technical Report titled "Pre-feasibility Study Report for the Wheeler River Uranium Project, Saskatchewan, Canada" dated September 24, 2018.

(2) Denison increased its effective interest in Wheeler River as part of the acquisition of 50% of JCU (Canada) Exploration Company, Limited. See Denison's news release dated August. 3, 2021.



Phoenix In-Situ Recovery ("ISR") Operation:

PFS highlights potential to become one of the lowest cost uranium mines in the world⁽¹⁾



Gryphon Underground ("UG") Operation:

PFS shows potential to add further low-cost production by using existing infrastructure⁽¹⁾





PHOTO:

View inside the SX circuit at Denison's 22.5% owned McClean Lake mill, which is assumed to toll mill production from the Gryphon UG operation

NOTES:

(1) Refer to the Wheeler River Technical Report titled "Pre-feasibility Study Report for the Wheeler River Uranium Project, Saskatchewan, Canada" dated September 24, 2018.

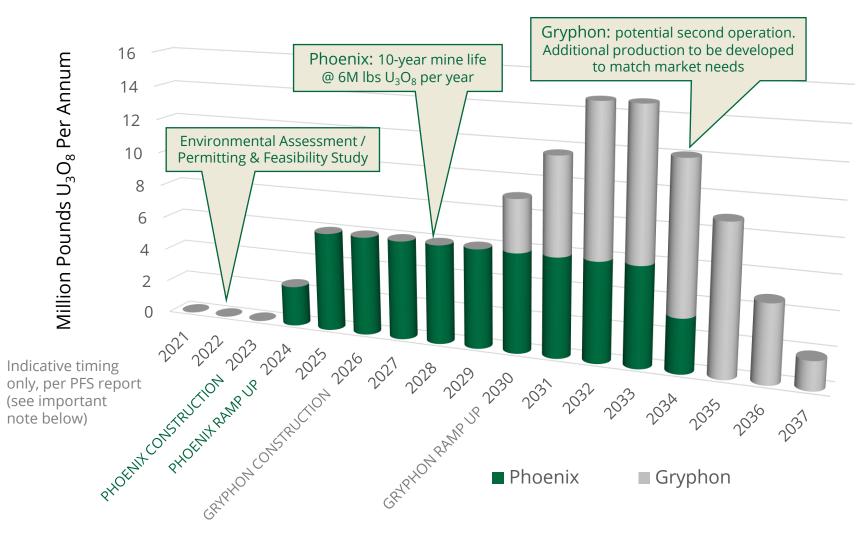
(2) All-in cost is estimated on a pre-tax basis and includes all project operating costs and capital costs, divided by the estimated number of total pounds U₃O₈ to be produced.

(3) NPV and IRR are calculated based on assessed "high-case" uranium price, to the start of pre-production activities for the Gryphon operation.

(4) Indicative post-tax results were prepared on a combined basis with the Phoenix deposit for Denison's then 90% ownership interest, see slide 12 for details.

Wheeler River PFS:

Staged development plan reduces risk and delivers production to match market needs⁽¹⁾



*****IMPORTANT***** The Wheeler River PFS estimated pre-production activities to begin in 2021, assuming receipt of required regulatory approvals, with first production from the Phoenix deposit expected in 2024. In response to the onset of the COVID-19 pandemic in Canada in 2020, Denison suspended certain activities at Wheeler River, including the Environmental Assessment programs on the critical path to achieving the project development schedule outlined in the PFS. See Note 2. EA activities were resumed effective January 2021. The temporary suspension of the EA process is expected to impact the project development schedule outlined in the PFS for Wheeler River. The Company is not yet able to estimate the impact to the project development schedule outlined in the PFS, and users are cautioned that the estimates provided therein regarding the start of pre-production activities in 2021 and first production in 2024 should not be relied upon.

NOTES:

(1) Refer to the Wheeler River Technical Report titled "Pre-feasibility Study Report for the Wheeler River Uranium Project, Saskatchewan, Canada" dated September 24, 2018.

(2) See Denison's news release from March 20, 2020, for details.



Wheeler River PFS:

Robust economics supported by conservative uranium price assumptions





(1) Refer to the Wheeler River Technical Report titled "Pre-feasibility Study Report for the Wheeler River Uranium Project, Saskatchewan, Canada" dated September 24, 2018.

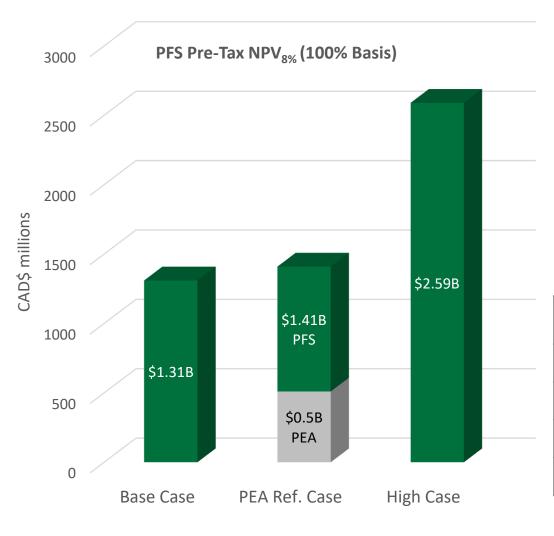
(2) NPV and IRR are calculated to the start of pre-production activities for the applicable operation.

(3) Payback period is stated as number of years to pay-back from the start of commercial production.

(4) Post-tax NPV attributable to Denison's then pro-forma 90% interest is estimated to be between \$756 million (base-case) and \$1.5 billion (\$65/lb high-case).

(5) Post-tax IRR attributable to Denison's then pro-forma 90% interest is estimated to be between 32.7% (basecase) and 55.7% (\$65/lb high-case).

(6) 2016 PEA produced pre-tax project NPV(8%) of \$513 million at fixed uranium selling price of US\$44/lb U₃O₈.



Phoenix

~US\$29/ Ib U_3O_8 increasing to US\$45/Ib U_3O_8 used in Base Case

+175% increase in pre-tax project NPV from 2016 PEA⁽⁶⁾ (using PEA selling price of US\$44/lb U₃O₈)

Gryphon

US\$50/ Ib U₃O₈

fixed price used

in Base Case

Assumptions / Results ⁽¹⁾	Base Case	PEA Ref.	High Case
Selling price / lb U ₃ O ₈	As above	US\$44	US\$65
Pre-tax NPV _{8%} ⁽²⁾⁽⁴⁾ (100%)	\$1.31 billion	\$1.41 billion	\$2.59 billion
Pre-tax IRR ⁽²⁾⁽⁵⁾	38.7%	47.4%	67.4%
Pre-tax payback period ⁽³⁾	~24 months	~15 months	~ 11 months

Phoenix ISR De-Risking:

Combining the world's lowest cost uranium mining method with the world's highest-grade undeveloped uranium deposit



35 small-diameter test, observation and recharge wells

2 large-diameter commercial scale wells

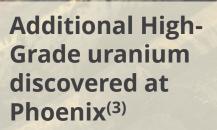
Pump and injection tests collecting critical hydrogeological data

Demonstrated "<u>Proof of</u> <u>Concept</u>" for use of ISR

Specialized Core Leach Testing⁽²⁾

Leach testing indicative of in-situ conditions using intact core samples from Phoenix

Results consistently produced uranium bearing solution headgrade levels significantly higher than grade used in the 2018 PFS



PER - SCINT

22.0% eU₃**O**₈ over 8.6 metres in GWR-045

Located outside of the existing high-grade resource domain for Zone A and Phase 1 of the current mining plan

2021 field test of commercial-scale ISR test pattern⁽⁴⁾

Achieved commercialscale flow-rate used in the 2018 PFS

Completed Athabasca Basin first "<u>tracer test</u>" showing hydraulic control, breakthrough times consistent with modelling, and ability to carry out "clean-up"

Penison

PHOTOS (Left to Right):

Small diameter ISR test wells installed at Phoenix in 2019; Specialized coreleach testing apparatus from the Saskatchewan Research Council (SRC); high-grade uranium core and scintillometer; monitoring of commercial scale ISR test wells at Phoenix in 2021.

LINKS:

<u>2021 Phoenix ISR Test</u> <u>Program on Vimeo</u>

NOTES:

(1) See Denison's news releases dated December 18, 2019, February 24, 2020, and June 4, 2020.

(2) See Denison's news releases dated February 19, 2020, and August 4, 2021.

(3) See Denison's news release dated July 29, 2021.

(4) See Denison's news release dated October 28, 2021.

Phoenix ISR Feasibility Study:

Wood PLC selected to lead + author independent Feasibility Study in accordance with NI 43-101⁽¹⁾

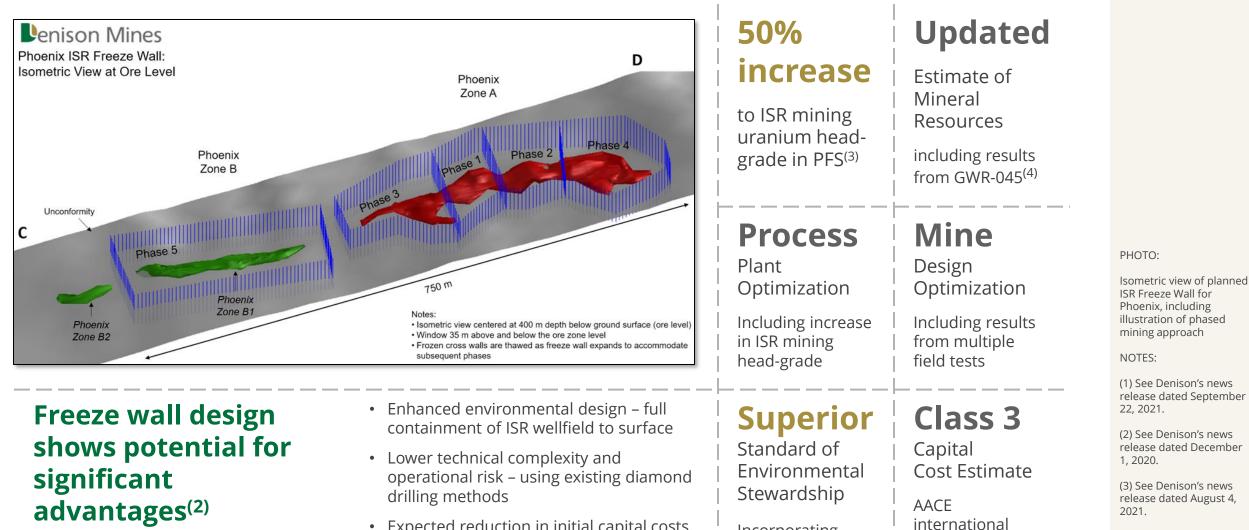


(4) See Denison's news

14

release dated July 29,

2021.



Incorporating

and feedback

from ongoing EA

technical work

standard with an

accuracy of

-15%/+25%

Conventional freeze "wall" design selected to replace novel freeze dome / cap design in 2018 PFS

- Expected reduction in initial capital costs with introduction of phased mining approach
- Strengthened project sustainability

66.90% owned Waterbury Lake project demonstrates potential for ISR to transform portfolio projects⁽¹⁾

ISR Mining method

 (\mathbf{t})

Den

Tthe Heldeth Túé ("THT") deposit (formerly J Zone) designed as a low-cost In-Situ Recovery ("ISR") operation with freeze wall design

Uranium Bearing Solution ("UBS") to be transported by truck to 22.5% Denison's owned McClean Lake mill for toll processing

Minimal site infrastructure

6-year Mine Life

9.7M Ibs U₃O₈ projected Mine Production (100% basis)

12.8M lbs U_3O_8 @ 2.0% U_3O_8 (291,00 tonnes) in Indicated Mineral Resources estimated for THT (100% basis) CAD\$112M

estimated Initial CAPEX (100% basis)

NI 43-101 compliant Preliminary Economic Assessment ("PEA") Completed in 2020⁽²⁾

Partnership

with consortium led by stateowned nuclear company Korea Hydro Nuclear Power ("KHNP")

Located within the boundaries of Treaty 10

in Nuhenéné / Athabasca Denesųłiné traditional territory and the homeland of the Métis

40,256

hectares of prospective ground over 13 claims Penison

PHOTO:

Isometric schematic of ISR wellfield and freeze wall at depth of the THT deposit on Waterbury Lake property.

LINKS:

<u>Waterbury Lake Project</u> <u>Video on Vimeo</u>

Waterbury Project Page on Denison Website

(1) Refer to the Waterbury

NOTES:

McClean Lake (Orano / Denis

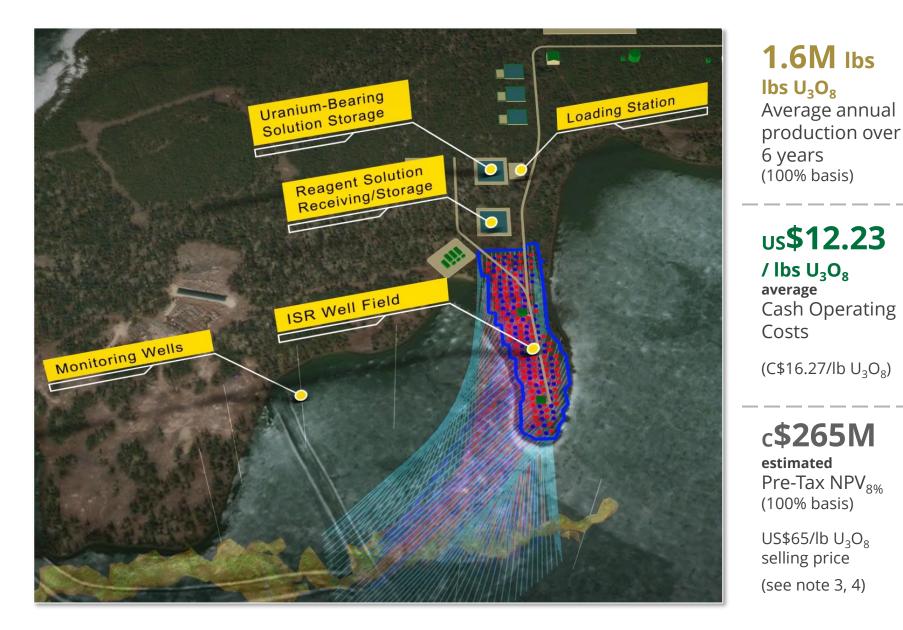
Lake Technical Report titled "Preliminary Economic Assessment for the Tthe Heldeth Túé (J Zone) Deposit, Waterbury Lake Property, Northern Saskatchewan, Canada" and dated October 30, 2020.

(2) The PEA is a

preliminary analysis of the potential viability of the Project's mineral resources, and should not be considered the same as a Pre-Feasibility or Feasibility Study, as various factors are preliminary in nature. There is no certainty that the results from the PEA will be realized. Mineral resources are not mineral reserves and do not have demonstrated economic viability.

Tthe Heldeth Túé ("THT") In-Situ Recovery ("ISR") Operation:

PEA shows potential for ISR to change future of uranium mining landscape in Canada⁽¹⁾



Penison

PHOTOS:

Aerial rendering of surface facilities for the THT ISR operation

NOTES:

c**\$112M**

estimated

Initial

CAPEX

(100% basis)

us**\$24.93**

 $(C$33.16/lb U_3O_8)$

50.0%

US65/lb U₂O₈

(see note 3, 5)

selling price

estimated

Pre-Tax

IRR

/ lbs U₃O₈

average

All-in

Cost⁽²⁾

(1) Refer to the Waterbury Lake Technical Report titled "Preliminary Economic Assessment for the Tthe Heldeth Túé (J Zone) Deposit, Waterbury Lake Property, Northern Saskatchewan, Canada" dated October 30, 2020. See PEA note on Slide 15.

(2) All-in cost is estimated on a pre-tax basis and includes all project operating costs and capital costs divided by the estimated number of finished pounds U₃O₈ produced.

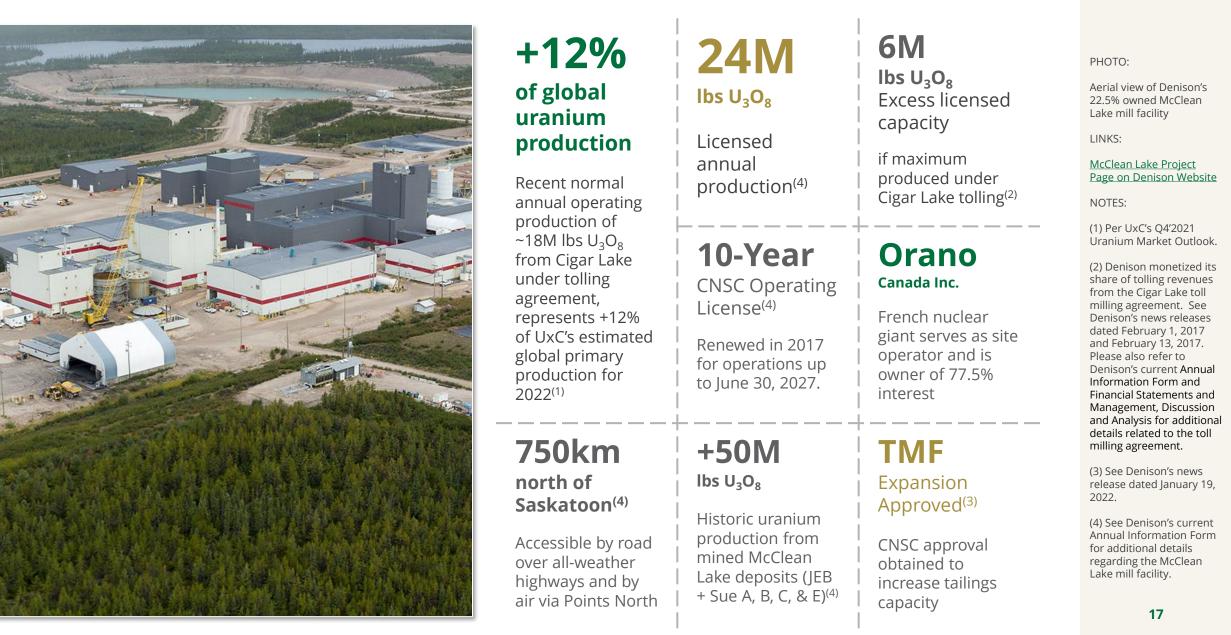
(3) NPV and IRR are calculated based on assessed "high-case" uranium price, to the start of pre-production activities.

(4) Post-tax NPV attributable to Denison's then 66.90% interest is estimated to be between \$72 million (base-case) and \$109 million (\$65/lb high-case).

(5) Post-tax IRR attributable to Denison's then 66.90% interest is estimated to be between 30.4% (base-case) and 38.9% (\$65/lb high-case).


22.5% Denison-owned McClean Lake Mill Operation:

Excess licensed capacity and CNSC approval in place for expansion of tailings facility



22.5% Denison-owned McClean Lake Property:

SABRE mining method has potential to unlock value from unmined deposits close to mill



SABRE
mining
methodPaSABRE
mining
methodSAB
met
methodSuccessful 5-year
test mining
program for
"Surface Access
Borehole Resource
Extraction" (SABRE)
mining methodMac
Mac
method18
India
Resource
for Mined four cavities
of McClean NorthIndia
Resource
(100)

of McClean North deposit in 2021 to produce ~1,500 tonnes of highvalue ore ⁽¹⁾

Orano

Canada Inc.

French nuclear giant serves as project operator and is owner of 77.5% interest Patented

SABRE mining method is property of McClean Lake JV with patent issued in 2016

18M Ibs U₃O₈ Indicated Mineral Resources⁽²⁾ (100% basis)

Combined 376,400 tonnes @ 2.22% U_3O_8 for the Caribou, Sue D and McClean North deposits

4,258 Hectares

4 mineral leases (1,147 hectares) plus 13 mineral claims (3,111 hectares)

To Evaluate

The use of the SABRE mining method for use on unmined McClean Lake deposits⁽¹⁾

7.6M Ibs U₃O₈ Inferred Mineral Resources⁽²⁾ (100% basis) Combined 510,900 tonnes @ 0.68% U₃O₈ for the Sue D, Sue E, and McClean North deposits

5.04% eU₃O₈ over 14.0 metres

Recently discovered in drill hole MCS-34 at the McClean South target area⁽³⁾

РНОТО:

2021 SABRE test mining program in action, with view of specialized mining pipes in inset photo.

LINKS:

<u>McClean Lake Project</u> Page on Denison Website

NOTES:

(1) See Denison's news release dated November 3, 2021.

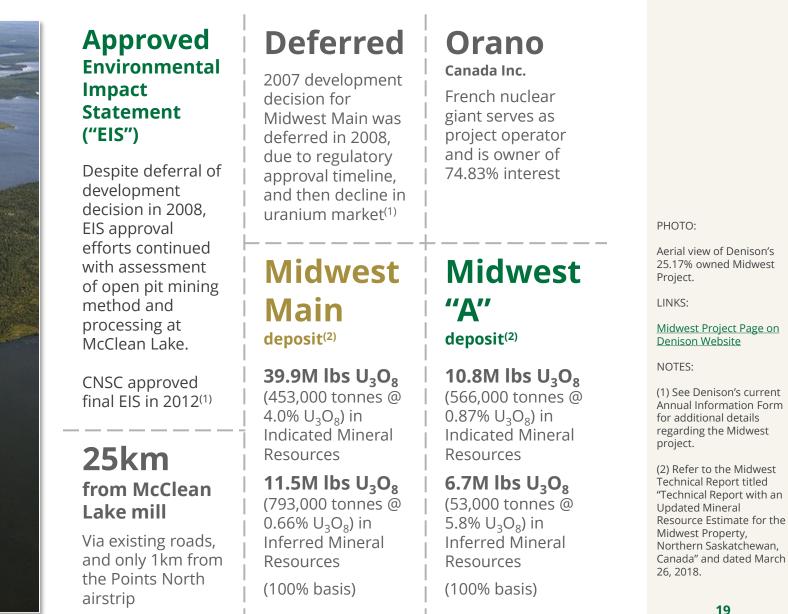
(2) See Denison's current Annual Information Form for additional details regarding the McClean Lake deposits and SABRE mining method.

(3) See Denison's news release dated April 14, 2021.



25.17% Denison-owned Midwest Property:

Two high-grade uranium deposits in close proximity to the McClean Lake mill



Capital Structure & Corporate Information



Market Summary ⁽¹⁾

Exchanges	TSX: DML NYSE American: DNN	
Shares Outstanding	807.4 M	
Share Purchase Warrants (US\$2/US\$2.25)	15.8M / 39.2M	
Share Units	7.3 M	
Options	10.6 M	
Fully Diluted Shares	880.3 M	
Market Cap – DML @ C\$1.78/share ⁽²⁾	CAD \$1.44 B	
Daily Trading Volume – DML ⁽³⁾	4.1M Shares	
Market Cap – DNN @ US\$1.40/share ⁽²⁾	USD \$1.13 B	
Daily Trading Volume – DNN ⁽³⁾	12.9M Shares	

Management & Directors

David Cates (President & CEO, Director) Mac McDonald (Exec. VP & CFO) David Bronkhorst (VP Operations) Elizabeth Sidle (VP Finance) Amanda Willett (VP Legal)

Ron F. Hochstein (Non-Executive Chair) W. Robert Dengler (Director) Brian D. Edgar (Director) Jun Gon Kim (Director) David Neuburger (Director) Jennifer Traub (Director) Patricia M. Volker (Director)

LINKS:

Website: www.denisonmines.om

Twitter: <u>@DenisonMinesCo</u>

Email: info@denisonmines.com

NOTES:

(1) Share capital information as of November 4, 2021 (Q3'2021 MDA).

(2) Based on shares outstanding above and DML/DNN share prices as of December 31, 2021.

(3) Average daily trading volume over previous 3 months as of December 31, 2021.