

Cautionary Statements & References



This presentation and the information contained herein is designed to help you understand management's current views, and may not be appropriate for other purposes. This presentation contains third-party information, such as the uranium market, other issuers, provincial and federal infrastructure and regulations, etc., derived from third-party publications and reports which Denison believes are reliable but have not been independently verified by the Company.

Certain information contained in this presentation constitutes "forward-looking information", within the meaning of the United States Private Securities Litigation Reform Act of 1995 and similar Canadian legislation concerning the business, operations and financial performance and condition of Denison. Generally, these forward-looking statements can be identified by the use of forward-looking terminology such as "plans", "expects", "budget", "scheduled", "estimates", "forecasts", "intends", "anticipates", or "believes", or the negatives and / or variations of such words and phrases, or state that certain actions, events or results "may", "could", "would", "might" or "will be taken", "occur", "be achieved" or "has the potential to". In particular, this presentation contains forward-looking information pertaining to the results of, and estimates, assumptions and projections provided in, the Wheeler PFS and the Waterbury PEA, including future development methods and plans, market prices, costs and capital expenditures; de-risking and project assessment activities, plans and objectives; assumptions regarding Denison's ability to obtain all necessary regulatory approvals to commence development at Wheeler; Denison's percentage interest in its projects and assumed continuity of its agreements with its joint venture partners and other third parties; production and SABRE development outlook for McClean Lake; and estimates of uranium industry factors, including physical uranium supply and demand. Statements relating to "mineral resources" are deemed to be forward-looking information, as they involve the implied assessment, based on certain estimates and assumptions that the mineral resources described can be profitably produced in the future.

Forward looking statements are based on the opinions and estimates of management as of the date such statements are made, and they are subject to known and unknown risks, uncertainties and other factors that may cause the actual results, level of activity, performance or achievements of Denison to be materially different from those expressed or implied by such forward-looking statements. Denison faces certain risks, including the proposed use of mining methods which are novel and untested in the Athabasca basin, the inability to permit or develop its projects as currently planned, the inability to secure sufficient financing to pursue its business objectives, the unpredictability of market prices, events that could materially increase costs, changes in the regulatory environment governing the project lands, and unanticipated claims against title and rights to the project. Denison believes that the expectations reflected in this forward-looking information are reasonable but there can be no assurance that such statements will prove to be accurate and may differ materially from those anticipated in this forward looking information. For a discussion in respect of risks and other factors that could influence forward-looking events, please refer to the "Risk Factors" in the Annual Information Form dated March 27, 2023 available under its profile at www.sedar.com and Annual Report on Form 40-F available at www.sec.gov/edgar.shtml. These factors are not, and should not be construed as being, exhaustive.

Readers should not place undue reliance on forward-looking statements. The forward-looking information contained in this presentation is expressly qualified by this cautionary statement. Any forward-looking information and the assumptions made with respect thereto speaks only to the effective date of this presentation. Denison does not undertake any obligation to publicly update or revise any forward-looking information after such date to conform such information to actual results or to changes in its expectations except as otherwise required by applicable legislation.

Cautionary Note to United States Investors Concerning Estimates of Mineral Resources and Mineral Reserves: This presentation may use terms such as "measured", "indicated" and/or "inferred" mineral resources and "proven" or "probable" mineral reserves, which are terms defined with reference to the guidelines set out in the Canadian Institute of Mining, Metallurgy and Petroleum ("CIM") CIM Definition Standards on Mineral Resources and Mineral Reserves ("CIM Standards"). The Company's descriptions of its projects may not be comparable to similar information made public by U.S. companies subject to the reporting and disclosure requirements under the United States federal securities laws and the rules and regulations thereunder.

Qualified Persons

The disclosure of a scientific or technical nature within this presentation, including the disclosure of mineral resources, mineral reserves, as well as the results of the Wheeler PFS and Waterbury PEA, was reviewed and approved by Chad Sorba, P.Geo, Denison's Director Technical Services, and Andy Yackulic, P.Geo, Denison's Director Exploration, each of whom is a Qualified Person in accordance with the requirements of NI 43-101.

Technical Reports

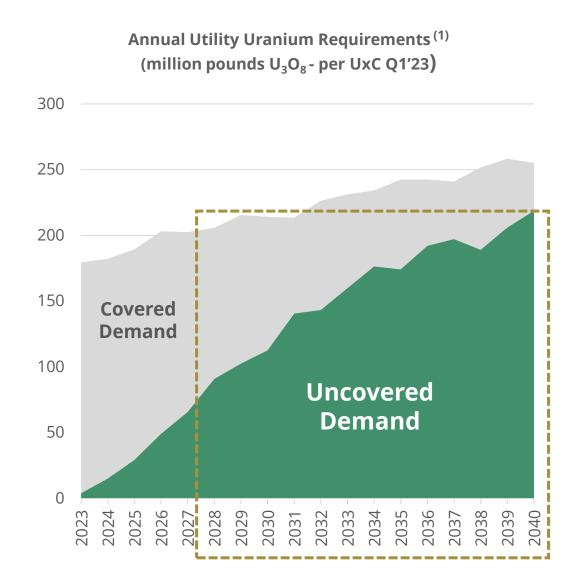
- For further details regarding the **Wheeler River project**, please refer to the Company's press release dated September 24, 2018 and the technical report titled "Prefeasibility Study for the Wheeler River Uranium Project, Saskatchewan, Canada" with an effective date of September 24, 2018 ("Wheeler PFS").
- For further details regarding the **Waterbury Lake project**, please refer to the Company's press release dated November 17, 2020 and the technical report *titled "Preliminary Economic Assessment for the The Heldeth Túé (J Zone) Deposit*, *Waterbury Lake Property, Northern Saskatchewan, Canada*" with an effective date of October 30, 2020 ("Waterbury PEA"). **The PEA is a preliminary analysis of the potential viability of the Project's mineral resources, and should not be considered the same as a Pre-Feasibility or Feasibility Study, as various factors are preliminary in nature. The PEA includes inferred mineral resources that are considered too speculative geologically to have the economic considerations applied to them that would enable them to be categorized as mineral reserves, and there is no certainty that the preliminary economic assessment will be realized. Mineral resources are not mineral reserves and do not have demonstrated economic viability. Scheduled tonnes and grade do not represent an estimate of mineral reserves.**

For a description of the data verification, assay procedures and the quality assurance program and quality control measures applied by Denison, please see Denison's Annual Information Form dated March 27, 2023. A copy of the foregoing is available on Denison's website and under its profile on SEDAR at www.sedar.com and on EDGAR at www.sec.gov/edgar.shtml.

The Uranium Investment Thesis:

Rapid re-alignment of scarce supplies in the face of growing demand





Key Market Themes:

- 1. Projected demand for uranium exceeds current supply forecast.⁽²⁾ Many sources of additional near-term supply require higher prices to justify new mine development.⁽³⁾
- 2. Geopolitical concerns continue to drive nuclear fuel contracting as buyers look to reduce or eliminate Russian exposure. (4)
- 3. Positive demand outlook for existing reactor fleet, with major government efforts in USA, Japan, and South Korea to preserve several operating reactors and build additional ones.
- 4. Small modular reactors (SMRs) move closer to deployment, with uranium demand impact potentially beginning in the late 2020s.⁽⁵⁾
- 5. Supply chain challenges are causing delays and production challenges in the short term at operating mines and brownfield restarts.⁽⁶⁾

- (1) Data in this slide has been derived from UxC's Uranium Market Outlook dated Q1'2023, including UxC's estimates of uncovered requirements and the URM "Base Demand No Inventory Build" requirements forecast to estimate covered demand.
- (2) See Ux Weekly 36-42.
- (3) See TradeTech's Nuclear Market Review, 11/30/22, "In Focus -TradeTech's Production Cost Indicator."
- (4) See Ux Weekly 36-13, 36-16, and 36-47.
- (5) OPG currently projects completion of SMR at Darlington by 2028 (LINK).
- (6) See Ux Weekly 37-12.

Diversified Athabasca Basin asset base with superior development leverage

95%⁽¹⁾

effective interest in Flagship Wheeler River project

PFS stage development project(2)

Largest undeveloped uranium project in the infrastructure rich eastern Athabasca Basin

Feasibility Study in progress⁽³⁾

Draft Environmental Impact Statement ("EIS") submitted⁽⁷⁾ 22.5%

Strategic McClean Lake
Uranium Mill

Strategic regional asset

+11% of global uranium production

Excess licensed annual capacity

Licenced for expansion of tailings management facility ("TMF") (4)

67.41%

interest in
Emerging
Waterbury Lake project

PEA stage development project(5)

Tthe Heldeth Túé ("THT") deposit (formerly J Zone) highlights potential for future development project pipeline

~300,000

hectares of exploration ground



PHOTO:

Aerial view of Denison's 22.5% owned McClean Lake mill facility

NOTES:

(1) Denison increased its effective interest in Wheeler River as part of the acquisition of 50% of JCU (Canada) Exploration Company, Limited. See Denison's news release dated August. 3, 2021.

(2) Refer to the Wheeler River Technical Report titled "Pre-feasibility Study Report for the Wheeler River Uranium Project, Saskatchewan, Canada" dated September 24, 2018.

(3) See news release dated September 22, 2021.

(4) See news release dated January 19, 2022.

(5) Refer to the Waterbury Lake Technical Report titled "Preliminary Economic Assessment for the Tthe Heldeth Túé (J Zone) Deposit, Waterbury Lake Property, Northern Saskatchewan, Canada" dated October 30, 2020.

(6) See news release dated August. 3, 2021.

(7) See news release dated October 26, 2022.

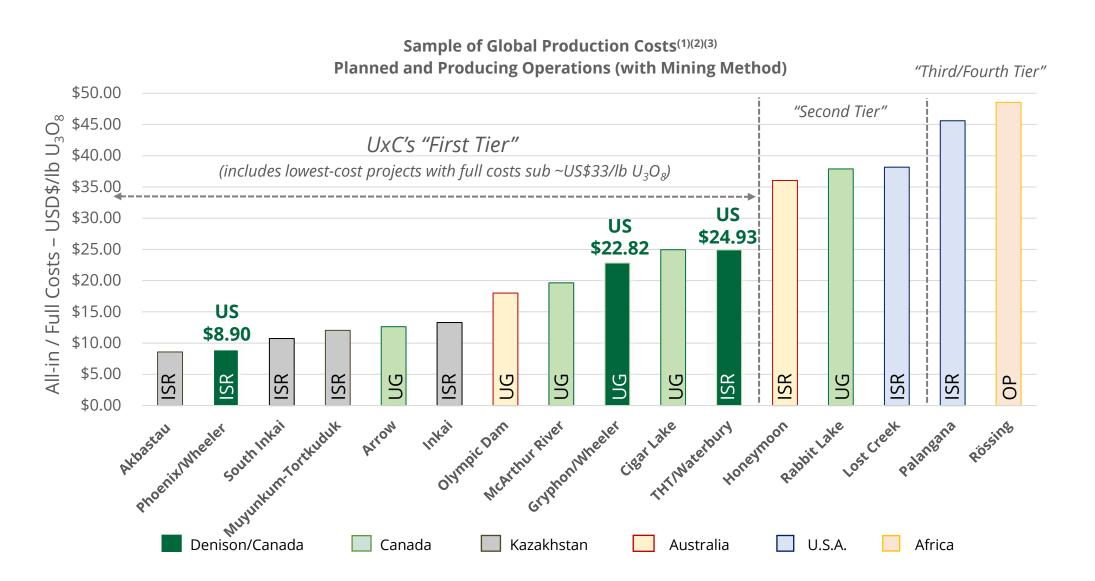
Participating interests in key developmentstage assets operated by uranium "majors"

Includes 22.5% in McClean Lake (Orano), 25.17% in Midwest (Orano), and an effective 15% in Millennium (Cameco) through 50% ownership of JCU⁽⁶⁾

Denison's development portfolio projects:

Positioned amongst the lowest all-in cost assets of UxC's First Tier





- (1) Chart data, including all-in costs and UxC's categorization of production cost "tiers", have been derived from UxC's estimates of Worldwide Production Costs from the Uranium Production Cost Study dated August 2021.
- (2) For Phoenix and Gryphon, refer to the Wheeler River Technical Report titled "Prefeasibility Study Report for the Wheeler River Uranium Project, Saskatchewan, Canada" dated September 24, 2018.
- (3) For THT/Waterbury, refer to the Waterbury Lake Technical Report titled "Preliminary Economic Assessment for the Tthe Heldeth Túé (J Zone) Deposit, Waterbury Lake Property, Northern Saskatchewan, Canada" dated October 30, 2020.

Robust Balance Sheet with +CAD\$216M in working capital and investments⁽¹⁾

2.5M lbs U₃O₈

in holdings of physical uranium

Market value ~CAD\$163M (US\$48.00/lb U_3O_8)

Acquired at average cost of US\$29.66/lb U₃O₈

Long-term holding expected to enhance access to future project financing for flagship Wheeler River⁽²⁾

All material received and held in licenced North American storage facilities (Cameco + ConverDyn)

~CAD\$8.1M

investments in uranium equities

Significant equity holdings in uranium exploration and development companies, including GoviEx Uranium Inc. & Skyharbour Resources Ltd.

At-The-Market (ATM)(3) facility

in place to provide opportunistic and low-cost access to capital through base-shelf prospectus.

11.0M common shares issued in 2022 at an average price of **CAD\$1.83** per share⁽⁴⁾

~CAD\$51M in cash and cash equivalents at Dec. 31, 2022



PHOTO:

Packaged U₃O₈ yellowcake at Denison's 22.5% owned McClean Lake mill.

- (1) As of Dec. 31, 2022, for additional details see financial statements and MD&A for the period ended Dec. 31, 2022; excludes investment in joint venture (ICU).
- (2) See Denison's news releases dated March 15, 2021, March 22, 2021, and April 1, 2021.
- (3) See Denison's news release dated September 28, 2021.
- (4) As of Dec. 31, 2022, for additional details see financial statements and MD&A for the period ended Dec. 31, 2022.

Environmental, Social, Governance & Indigenous (ESG+I)

Fundamental considerations driving Denison's operations



Comprehensive ESG Reporting

Designed to address GRI, SASB, TCFD and other global disclosure frameworks

Indigenous Peoples Policy

First-in-sector policy reflecting Denison's commitment to take action towards advancing reconciliation with Indigenous peoples in Canada⁽¹⁾

Top 125 in Canada

Leading Governance Practices & Disclosure

Denison recognized by Globe & Mail "Board Games" as top uranium development company for corporate governance practices & disclosure in its assessment of leading companies and trusts included in Canada's benchmark **S&P/TSX Composite Index**^(6, 7)

Multiple Indigenous Agreements In Place

Participation/Funding and/or Exploration Agreements with:

- English River First Nation⁽²⁾
- Kineepik Métis Local / Pinehouse⁽³⁾
- Ya'thi Néné Lands & Resources Office(4)
- Métis Nation Saskatchewan⁽⁵⁾

Strong EHS&S Culture & Results

Zero lost time injuries across all operations and no significant environmental events for 2022⁽⁸⁾

Authentic Social Programs

Denison's community / social investment program targets community-based initiatives

Penison

PHOTO

Highlights of the Elders of Sakitawak's market garden in Ile a la Crosse, a community-based initiative sponsored by Denison.

LINKS:

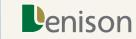
Denison's ESG Report

- (1) See news release dated December 2, 2021.
- (2) See news release dated April 6, 2021.
- (3) See news release dated June 23, 2022.
- (4) See news release dated October 20, 2022.
- (5) See MD&A for the period ended Dec. 31, 2022
- (6) For more information: https://www.theglobeandmail.com/business/careers/management/board-games/article-the-globe-and-mails-comprehensive-ranking-of-canadas-corporate-boards-2/
- (7) See Denison's news release dated March 15, 2021.
- (8) See Denison's 2022 Annual Information Form for additional details.

Large land position in the infrastructure-rich eastern portion of the Athabasca Basin⁽¹⁾⁽²⁾







95% owned flagship Wheeler River development project (1)(2)

Two

High-grade uranium deposits

Phoenix – designed as a low-cost In-Situ Recovery ("ISR") operation with on-site processing to finished yellow cake (U₃O₈)

Gryphon – contributes additional low-cost production via conventional underground mining with assumed toll milling at 22.5% Denison owned McClean Lake mill 14-year

combined
Mine Life

109.4M lbs U₃O₈

Combined
Probable Reserves
(100% basis)

CAD\$322.5M

estimated Initial CAPEX (100% basis)

NI 43-101

compliant

Pre-Feasibility Study completed in 2018 considers staged development plan⁽¹⁾

Located within the boundaries of Treaty 10

in the traditional territory of English River First Nation, in the homeland of the Métis, and within Nuhenéné

11,720 hectares of prospective ground over 19 claims

PHOTO:

Installation of largediameter commercial scale ISR test wells at Phoenix during 2021.

LINKS:

<u>Wheeler River Project</u> Video on Vimeo

Wheeler River Project
Page on Denison Website

- (1) Refer to the Wheeler River Technical Report titled "Pre-feasibility Study Report for the Wheeler River Uranium Project, Saskatchewan, Canada" dated September 24, 2018.
- (2) Denison increased its effective interest in Wheeler River as part of the acquisition of 50% of JCU (Canada) Exploration Company, Limited. See Denison's news release dated August. 3, 2021.



Phoenix In-Situ Recovery ("ISR") Operation:

PFS highlights potential to become one of the lowest cost uranium mines in the world⁽¹⁾





70.2M lbs U₃O₈

a

19.14% U₃O₈

Indicated Mineral Resources (166,000 tonnes, 100% basis)

One of the highestgrade undeveloped uranium deposits globally $\begin{array}{l} \textbf{6M lbs} \\ \textbf{lbs} \ \textbf{U}_{3}\textbf{O}_{8} \end{array}$

Average annual production over 10 years (100% basis)

c\$322.5M

estimated Initial CAPEX (100% basis)

us**\$3.33**

/ Ibs U₃O₈
average
Cash Operating
Costs

 $(C$4.33/lb U_3O_8)$

us**\$8.90**

/ Ibs U₃O₈ average All-in Cost⁽²⁾

(C\$11.57/lb U₃O₈)

Plus...

1.1M lbs U₃O₈

Inferred mineral resources

(8,600 tonnes @ 5.8% U₃O₈, 100% basis)

c\$1.91B

estimated Pre-Tax NPV_{8%} (100% basis)

US $$65/lb\ U_3O_8$ selling price (see note 3, 4)

71.5%

estimated Pre-Tax IRR

 US65/lb\ U_3O_8$ selling price

(see note 3, 4)

PHOTOS:

ISR test pattern and commercial scale wellhead (inset) at Phoenix during field tests / tracer test completed in 2021.


NOTES:

(1) Refer to the Wheeler River Technical Report titled "Pre-feasibility Study Report for the Wheeler River Uranium Project, Saskatchewan, Canada" dated September 24, 2018.

- (2) All-in cost is estimated on a pre-tax basis and includes all project operating costs and capital costs, divided by the estimated number of total pounds U₃O₈ to be produced.
- (3) NPV and IRR are calculated based on assessed "high-case" uranium price, to the start of pre-production activities for the Phoenix operation.
- (4) Indicative post-tax results were prepared on a combined basis with the Gryphon deposit for Denison's then 90% ownership interest, see slide 12 for details.

Gryphon Underground ("UG") Operation:

PFS shows potential to add further low-cost production by using existing infrastructure⁽¹⁾



61.9M lbs U₃O₈

a

1.7% U₃O₈

Indicated Mineral Resources (1,643,000 tonnes, 100% basis)

Moderate grade allows low-cost conventional UG mining approach 7.6M

Ibs U₃O₈

Average annual production over 6.5 years (100% basis)

c\$623.1M

estimated Initial CAPEX (100% basis)

us**\$11.70**

/ **Ibs U**₃**O**₈ average Cash Operating Costs

 $(C$15.21/lb U_3O_8)$

us**\$22.82**/

Ibs U₃O₈ average All-in Cost⁽²⁾

(C\$29.67/lb U₃O₈)

Plus...

1.9M lbs U₃O₈

Inferred mineral resources

(73,000 tonnes @ 1.2% U₃O₈, 100% basis)

c\$998.8M

estimated

Pre-Tax NPV_{8%} (100% basis)

US\$65/lb U_3O_8 selling price (see note 3, 4)

31.0%

estimated Pre-Tax IRR

US $$65/lb\ U_3O_8$ selling price (see note 3, 4)



PHOTO:

View inside the SX circuit at Denison's 22.5% owned McClean Lake mill, which is assumed to toll mill production from the Gryphon UG operation

NOTES:

(1) Refer to the Wheeler River Technical Report titled "Pre-feasibility Study Report for the Wheeler River Uranium Project, Saskatchewan, Canada" dated September 24, 2018.

(2) All-in cost is estimated on a pre-tax basis and includes all project operating costs and capital costs, divided by the estimated number of total pounds U₃O₈ to be produced.

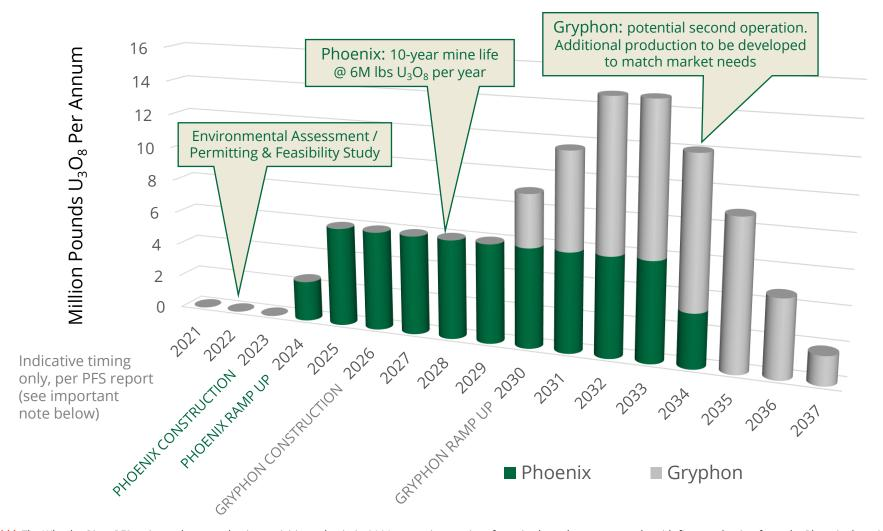
(3) NPV and IRR are calculated based on assessed "high-case" uranium price, to the start of pre-production activities for the Gryphon operation.

(4) Indicative post-tax results were prepared on a combined basis with the Phoenix deposit for Denison's then 90% ownership interest, see slide 12 for details.

Wheeler River PFS:

Staged development plan reduces risk and delivers production to match market needs⁽¹⁾





IMPORTANT The Wheeler River PFS estimated pre-production activities to begin in 2021, assuming receipt of required regulatory approvals, with first production from the Phoenix deposit expected in 2024. In response to the onset of the COVID-19 pandemic in Canada in 2020, Denison suspended certain activities at Wheeler River, including the Environmental Assessment programs on the critical path to achieving the project development schedule outlined in the PFS. See Note 2. EA activities were resumed effective January 2021. The temporary suspension of the EA process is expected to impact the project development schedule outlined in the PFS, and users are cautioned that the estimates provided therein regarding the start of pre-production activities in 2021 and first production in 2024 should not be relied upon.

NOTES:

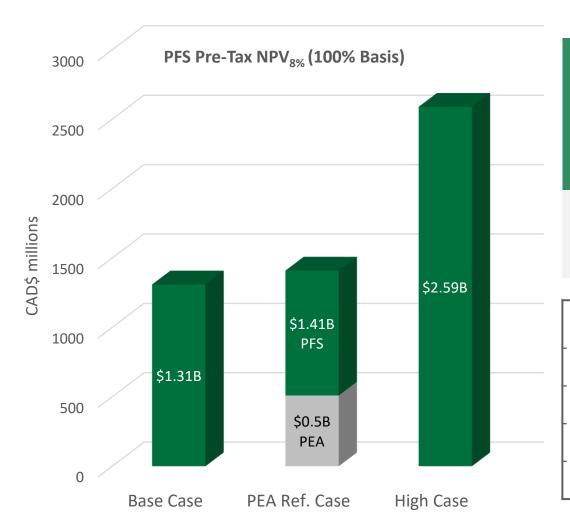
(1) Refer to the Wheeler River Technical Report titled "Pre-feasibility Study Report for the Wheeler River Uranium Project, Saskatchewan, Canada" dated September 24, 2018.

(2) See Denison's news release from March 20, 2020, for details.

Wheeler River PFS:

Robust economics supported by conservative uranium price assumptions





Phoenix

~US\$29/ lb U₃O₈ increasing to US\$45/lb U₃O₈ used in Base Case

Gryphon US\$50/ lb U₃O₈

fixed price used in Base Case

+175% increase in pre-tax project NPV from 2016 PEA⁽⁶⁾ (using PEA selling price of US\$44/lb U₃O₈)

Assumptions / Results ⁽¹⁾	Base Case	PEA Ref.	High Case	
Selling price / lb U ₃ O ₈	As above	US\$44	US\$65	
Pre-tax NPV _{8%} ⁽²⁾⁽⁴⁾ (100%)	\$1.31 billion	\$1.41 billion	\$2.59 billion	
Pre-tax IRR ⁽²⁾⁽⁵⁾	38.7%	47.4%	67.4%	
Pre-tax payback period ⁽³⁾	~24 months	~15 months	~ 11 months	

- (1) Refer to the Wheeler River Technical Report titled "Pre-feasibility Study Report for the Wheeler River Uranium Project, Saskatchewan, Canada" dated September 24, 2018.
- (2) NPV and IRR are calculated to the start of pre-production activities for the applicable operation.
- (3) Payback period is stated as number of years to pay-back from the start of commercial production.
- (4) Post-tax NPV attributable to Denison's then pro-forma 90% interest is estimated to be between \$756 million (base-case) and \$1.5 billion (\$65/lb high-case).
- (5) Post-tax IRR attributable to Denison's then pro-forma 90% interest is estimated to be between 32.7% (basecase) and 55.7% (\$65/lb high-case).
- (6) 2016 PEA produced pre-tax project NPV(8%) of \$513 million at fixed uranium selling price of US\$44/lb U₃O₈.

Phoenix ISR De-Risking:

Combining the world's lowest cost uranium mining method with one of the world's highest-grade undeveloped uranium deposits



2019/2020 ISR Field Tests⁽¹⁾

35 small-diameter test, observation and recharge wells

2 large-diameter commercial scale wells

Pump and injection tests collecting critical hydrogeological data

Demonstrated "Proof of Concept" for use of ISR



Specialized Core Leach Testing

Leach testing indicative of in-situ conditions using intact core samples from Phoenix

Results consistently produced uranium bearing solution head-grade levels significantly higher than grade used in the 2018 PFS⁽²⁾

+97% recovery achieved during long-term test⁽⁵⁾



Grade uranium discovered at Phoenix⁽³⁾

22.0% eU₃**O**₈ over 8.6 metres in GWR-045

Located outside of the existing high-grade resource domain for Zone A and Phase 1 of the current mining plan



2021 field test of commercial-scale ISR test pattern⁽⁴⁾

Achieved commercialscale flow-rate used in the 2018 PFS

Completed Athabasca Basin's first "tracer test" showing hydraulic control, breakthrough times consistent with modelling, and ability to carry out "clean-up"

enison

PHOTOS (Left to Right):

Small diameter ISR test wells installed at Phoenix in 2019; Specialized coreleach testing apparatus from the Saskatchewan Research Council (SRC); high-grade uranium core and scintillometer; monitoring of commercial scale ISR test wells at Phoenix in 2021.

LINKS:

2021 Phoenix ISR Test Program on Vimeo

- (1) See Denison's news releases dated December 18, 2019, February 24, 2020, and June 4, 2020.
- (2) See Denison's news releases dated February 19, 2020, and August 4, 2021.
- (3) See Denison's news release dated July 29, 2021.
- (4) See Denison's news release dated October 28, 2021.
- (5) See Denison's news release dated December 8, 2022.

Fully Permitted In-Situ Recovery Feasibility Field Test (FFT):

Multiple catalysts from first-of-its-kind test in the Athabasca Basin^(1, 2)





The Phoenix FFT was designed to validate and inform various feasibility study elements for use of **In-Situ Recovery (ISR)** mining, including production and remediation profiles, and is planned to occur in three phases. The first phase commenced in **H2'2022**:

Leaching

Completed successful injection of acidic solution and recovery of uranium bearing solution using a portion of the test pattern installed at Phoenix in 2021⁽³⁾.

Neutralization

completed successful injection of mild alkaline solution to reverse the leaching process and return test area to protective conditions⁽⁴⁾.

Recovered Solution Management

Separation of recovered solution into mineralized precipitates (temporarily stored in tanks on surface) and neutralized treated solution (reiniected into sub-surface).

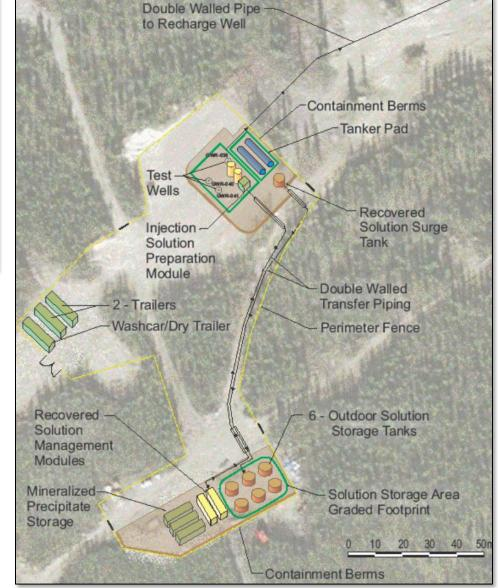


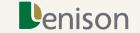
PHOTO:

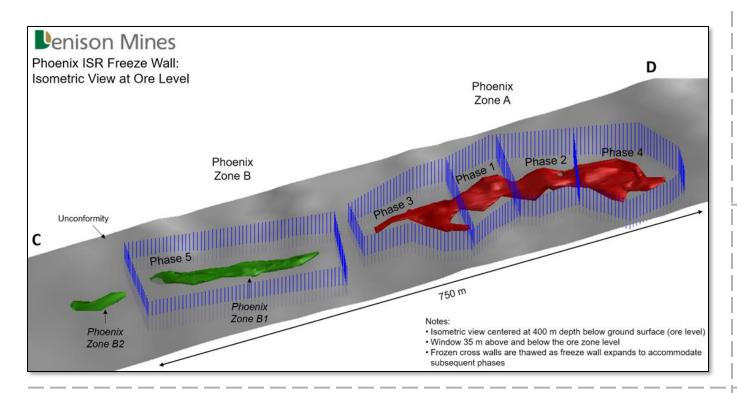
Inside FFT coverall structure during commissioning – including view of commercial scale test wells, monitoring wells, and injection solution preparation module (left) and plan map of Phoenix FFT site (right).

- (1) See Denison's news release dated July 12, 2022.
- (2) See Denison's news release dated August 8, 2022.
- (3) See Denison's news release dated October 17, 2022.
- (4) See Denison's news release dated December 12, 2022.

Phoenix ISR Feasibility Study:

Wood PLC selected to lead + author independent Feasibility Study in accordance with NI 43-101(1)





50% increase

to ISR mining uranium headgrade in PFS⁽³⁾

Updated

Estimate of Mineral Resources

including results from GWR-045⁽⁴⁾ and GWR-049⁽⁵⁾

Process

Plant Optimization

Including increase in ISR mining head-grade

Mine

Design Optimization

Including results from multiple field tests

Freeze wall design shows potential for significant advantages⁽²⁾

Conventional freeze "wall" design selected to replace novel freeze dome / cap design in 2018 PFS

- Enhanced environmental design full containment of ISR wellfield to surface
- Lower technical complexity and operational risk – using existing diamond drilling methods
- Expected reduction in initial capital costs with introduction of phased mining approach
- Strengthened project sustainability

Superior

Standard of Environmental Stewardship

Incorporating technical work and feedback from ongoing EA

Class 3

Capital Cost Estimate

AACE international standard with an accuracy of -15%/+25%

PHOTO:

Isometric view of planned ISR Freeze Wall for Phoenix, including illustration of phased mining approach

- (1) See Denison's news release dated September 22, 2021.
- (2) See Denison's news release dated December 1, 2020.
- (3) See Denison's news release dated August 4, 2021.
- (4) See Denison's news release dated July 29, 2021
- (5) See Denison's news release dated Feb. 16, 2022.

67.41% owned Waterbury Lake project demonstrates potential for ISR to transform portfolio projects⁽¹⁾

ISR

Mining method

Tthe Heldeth Túé ("THT") deposit (formerly J Zone) designed as a low-cost In-Situ Recovery ("ISR") operation with freeze wall design

Uranium Bearing Solution ("UBS") to be transported by truck to 22.5% Denison's owned McClean Lake mill for toll processing

Minimal site infrastructure

6-year

Mine Life

9.7M lbs U₃O₈

Mine Production (100% basis)

12.8M lbs U_3O_8 @ 2.0% U_3O_8 (291,00 tonnes) in Indicated Mineral Resources estimated for THT (100% basis)

CAD\$112M

estimated Initial CAPEX (100% basis)

NI 43-101

compliant

Preliminary Economic Assessment ("PEA") Completed in 2020⁽²⁾

Partnership

with consortium led by stateowned nuclear company Korea Hydro Nuclear Power ("KHNP")

Located within the boundaries of Treaty 10

in Nuhenéné / Athabasca Denesųliné traditional territory and the homeland of the Métis

40,256

hectares of prospective ground over 13 claims



PHOTO:

Isometric schematic of ISR wellfield and freeze wall at depth of the THT deposit on Waterbury Lake property.

LINKS:

Waterbury Lake Project Video on Vimeo

Waterbury Project Page on Denison Website

NOTES:

McClean Lake

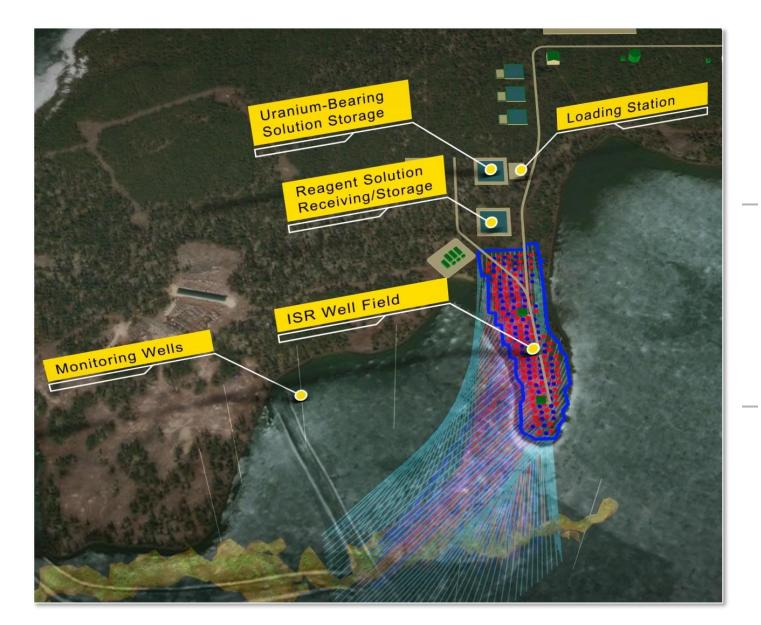
(1) Refer to the Waterbury Lake Technical Report titled "Preliminary Economic Assessment for the Tthe Heldeth Túé (J Zone) Deposit, Waterbury Lake Property, Northern Saskatchewan, Canada" and dated October 30, 2020.

(2) The PEA is a preliminary analysis of the potential viability of the Project's mineral resources, and should not be considered the same as a Pre-Feasibility or Feasibility Study, as various factors are preliminary in nature. There is no certainty that the results from the PEA will be realized. Mineral resources are not mineral reserves and do not have demonstrated economic viability.

Den terri

Tthe Heldeth Túé ("THT") In-Situ Recovery ("ISR") Operation:

PEA shows potential for ISR to change future of uranium mining landscape in Canada⁽¹⁾



1.6M lbs

lbs U₃O₈

Average annual production over 6 years (100% basis)

c**\$112M**

estimated Initial CAPEX (100% basis)

us**\$12.23**

/ Ibs U₃O₈
average
Cash Operating
Costs

 $(C$16.27/lb U_3O_8)$

us**\$24.93**

/ **lbs U**₃**O**₈ average All-in Cost⁽²⁾

 $(C$33.16/lb U_3O_8)$

c\$265M

estimated Pre-Tax NPV_{8%} (100% basis)

US\$65/lb U_3O_8 selling price (see note 3, 4)

50.0%

estimated Pre-Tax IRR

US\$65/lb U_3O_8 selling price (see note 3, 5)

enison

PHOTOS:


Aerial rendering of surface facilities for the THT ISR operation

- (1) Refer to the Waterbury Lake Technical Report titled "Preliminary Economic Assessment for the Tthe Heldeth Túé (J Zone) Deposit, Waterbury Lake Property, Northern Saskatchewan, Canada" dated October 30, 2020. See PEA note on Slide 15.
- (2) All-in cost is estimated on a pre-tax basis and includes all project operating costs and capital costs divided by the estimated number of finished pounds U₃O₈ produced.
- (3) NPV and IRR are calculated based on assessed "high-case" uranium price, to the start of pre-production activities.
- (4) Post-tax NPV attributable to Denison's then 66.90% interest is estimated to be between \$72 million (base-case) and \$109 million (\$65/lb high-case).
- (5) Post-tax IRR attributable to Denison's then 66.90% interest is estimated to be between 30.4% (base-case) and 38.9% (\$65/lb high-case).

22.5% Denison-owned McClean Lake Mill Operation:

Excess licensed capacity and CNSC approval in place for expansion of tailings facility





+14%

of global uranium production

2022 operating production of \sim 18M lbs U_3O_8 from Cigar Lake under tolling agreement, represents \sim 14% of UxC's estimated global primary production for $2022^{(1)}$

24M

lbs U₃O₈

Licensed annual production⁽⁴⁾

6M

Ibs U₃O₈ Excess licensed capacity

if 18M lbs U₃O₈ produced under Cigar Lake tolling⁽²⁾

10-Year

CNSC Operating License⁽⁴⁾

Renewed in 2017 for operations up to June 30, 2027.

Orano

Canada Inc.

French nuclear giant serves as site operator and is owner of 77.5% interest

750km

north of Saskatoon⁽⁴⁾

Accessible by road over all-weather highways and by air via Points North

+50M

lbs U₃O₈

Historic uranium production from mined McClean Lake deposits (JEB + Sue A, B, C, & E)⁽⁴⁾

TMF

Expansion Approved⁽³⁾

CNSC approval obtained to increase tailings capacity

PHOTO:

Aerial view of Denison's 22.5% owned McClean Lake mill facility

LINKS:


McClean Lake Project
Page on Denison Website

- (1) Per UxC's Q1'2023 Uranium Market Outlook.
- (2) Denison monetized its share of tolling revenues from the Cigar Lake toll milling agreement. See Denison's news releases dated February 1, 2017 and February 13, 2017. Please also refer to Denison's current Annual Information Form and Financial Statements and Management, Discussion and Analysis for additional details related to the toll milling agreement.
- (3) See Denison's news release dated January 19, 2022.
- (4) See Denison's current Annual Information Form for additional details regarding the McClean Lake mill facility.

22.5% Denison-owned McClean Lake Property:

SABRE mining method has potential to unlock value from unmined deposits close to mill





SABRE mining method

Successful 5-year test mining program for "Surface Access Borehole Resource Extraction" (SABRE) mining method

Mined four cavities of McClean North deposit in 2021 to produce ~1,500 tonnes of high-value ore (1)

Patented

SABRE mining method is property of McClean Lake JV with patent issued in 2016

To Evaluate

The use of the SABRE mining method for use on unmined McClean Lake deposits⁽¹⁾

17.8M

lbs U₃O₈

Indicated Mineral Resources⁽²⁾ (100% basis)

Combined 374,900 tonnes @ 2.22% $\rm U_3O_8$ for the Caribou, Sue D and McClean North deposits

7.6M

lbs U₃O₈

Inferred Mineral Resources⁽²⁾ (100% basis)

Combined 510,900 tonnes @ $0.68\%~U_3O_8$ for the Sue D, Sue E, and McClean North deposits

2021 SABRE test mining program in action, with view of specialized mining pipes in inset photo.

LINKS:

PHOTO:

McClean Lake Project
Page on Denison Website

NOTES:

- (1) See Denison's news release dated November 3. 2021.
- (2) See Denison's current Annual Information Form for additional details regarding the McClean Lake deposits and SABRE mining method.
- (3) See Denison's current Annual Information Form.
- (4) See Denison's news release dated September 8, 2022.

Orano

Canada Inc.

French nuclear giant serves as project operator and is owner of 77.5% interest

4,258

Hectares

4 mineral leases (1,147 hectares) plus 13 mineral claims (3,111 hectares)


8.67% U₃O₈ over 13.5 metres

Discovered "new" mineralization at McClean South⁽³⁾ in 2021 + expanded footprint in 2022⁽⁴⁾

25.17% Denison-owned Midwest Property:

Two high-grade uranium deposits in close proximity to the McClean Lake mill





Approved Environmental Impact Statement ("EIS")

Despite deferral of development decision in 2008, EIS approval efforts continued with assessment of open pit mining method and processing at McClean Lake.

CNSC approved final EIS in 2012⁽¹⁾

25km from McClean Lake mill

Via existing roads, and only 1km from the Points North airstrip

ISR Concept Study

Positive results support joint venture decision to complete additional ISR studies and potential PEA⁽³⁾

Orano

Canada Inc.

French nuclear giant serves as project operator and is owner of 74.83% interest

Midwest Main

deposit⁽²⁾

39.9M lbs U₃O₈ (453,000 tonnes @ 4.0% U₃O₈) in Indicated Mineral Resources

11.5M lbs U_3O_8 (793,000 tonnes @ 0.66% U_3O_8) in Inferred Mineral Resources

(100% basis)

Midwest "A"

deposit(2)

10.8M lbs U₃**O**₈ (566,000 tonnes @ 0.87% U₃O₈) in Indicated Mineral Resources

6.7M lbs U₃O₈ (53,000 tonnes @ 5.8% U₃O₈) in Inferred Mineral Resources

(100% basis)

PHOTO:

Aerial view of Midwest Project.

LINKS:

Midwest Project Page on Denison Website

NOTES:

(1) See Denison's current Annual Information Form for additional details regarding the Midwest project.

(2) Refer to the Midwest Technical Report titled "Technical Report with an Updated Mineral Resource Estimate for the Midwest Property, Northern Saskatchewan, Canada" and dated March 26, 2018.

(3) See Denison's news release dated April 12, 2023.

Reserves & Resources as of December 31, 2022

Mineral Reserves (see Notes 1, 2, 3, 4, 14, 15)		100% Basis		Denison Share ⁽⁹⁾
Project/Deposit	Tonnes	Grade % U ₃ O ₈	Lbs U ₃ O ₈ (,000)	Lbs U ₃ O ₈ (,000)
McClean - Ore Stockpile(14)	90,000	0.37	726	163
Total Proven Mineral Reserves	90,000		726	163
Wheeler River - Phoenix	141,000	19.1	59,700	56,700
Wheeler River – Gryphon	1,257,000	1.8	49,700	47,200
Total Probable Reserves	1,398,000		109,400	103,900

Indicated Mineral Resources (see Notes 1, 5, 15)	100% Basis			Denison Share ⁽⁹⁾
Project/Deposit	Tonnes	Grade % U ₃ O ₈	Lbs U ₃ O ₈ (,000)	Lbs U ₃ O ₈ (,000)
Wheeler River - Phoenix ⁽⁷⁾	166,000	19.1	70,200	66,700
Wheeler River - Gryphon ⁽⁷⁾	1,643,000	1.7	61,900	58,800
McClean - Caribou	47,800	2.6	2,800	600
McClean - Sue D	122,800	1.1	2,800	600
McClean - McClean North	204,300	2.8	12,200	2,700
Midwest - Midwest Main	453,000	4.0	39,900	10,100
Midwest - Midwest A	566,000	0.87	10,800	2,700
Waterbury – THT	291,000	2.0	12,800	8,600
Total Indicated Resources	3,493,900		213,400	150,800

Inferred Mineral Resources (see Notes 1, 6, 15)	100% Basis			Denison Share ⁽⁹⁾
Project/Deposit	Tonnes	Grade % U ₃ O ₈	Lbs U ₃ O ₈ (,000)	Lbs U ₃ O ₈ (,000)
Wheeler River - Phoenix ⁽⁷⁾	9,000	5.8	1,100	1,000
Wheeler River - Gryphon ⁽⁷⁾	73,000	1.2	1,900	1,800
McClean - Caribou	24,200	0.39	200	0
McClean - Sue D	483,400	0.69	7,300	1,600
McClean - McClean North	3,300	0.79	100	0
Midwest - Midwest Main	793,000	0.66	11,500	2,900
Midwest - Midwest A	53,000	5.8	6,700	1,700
Waterbury - Huskie	268,000	0.96	5,700	3,800
Christie Lake ⁽¹³⁾	588,000	1.57	20,400	3,500
Total Inferred Resources	2,294,900		54,900	16,300

Historic Mineral Resources (see Notes 15, 16)		100% Basis		Denison Share ⁽¹⁰⁾
Project/Deposit	Tonnes	Grade % U₃O ₈	Lbs U ₃ O ₈ (,000)	Lbs U ₃ O ₈ (,000)
Millennium – Indicated(11)	1,442,600	2.39	75,900	11,400
Kiggavik - Indicated ⁽¹²⁾	10,418,000	0.47	127,300	21,500
Tot. Historic Indicated Resources	11,860,600		203,200	32,900
Millennium - Inferred ⁽¹¹⁾	412,400	3.19	29,000	4,400
Kiggavik – Inferred ⁽¹²⁾	731,000	0.28	5,400	900
Tot. Historic Inferred Resources	1,143,400		34,400	5,300

(7) Indicated mineral resources for Phoenix and Gryphon deposits are inclusive of probable mineral reserves; (8) The operator conducted confirmatory drilling on a portion of the Sue E mineral resources outside the designated pit and late in 2006 subamined a preliminary analysis detailing an inferred mineral resource of approximately 2 million pounds on a 100% basis in this area, as compared to the 7.3 million pounds that Scott Wilson Roscoe Postle Associates Inc. ("SCHTW), setsimated in its February 2006 technical report. The mineral resource has not been re-estimated using the new drill information; (9) Reflects an effective 9/2, a 25.17% interest in the Wheeler River project, a 22.50% interest in the Wheeler River project, a 25.17% in the Wheeler River project, a 25.17% in the Wheeler River project, a 25.17% in the Wheeler River project, and a 67.41% interest in the Waterbury Lake property; a 25.17% in the Wheeler River project, and a 67.41% interest in the Waterbury Lake property pursuant to the terms of the agreements with its applicable joint venture partners; (10) Denison's share has been calculated as 50% of the product of JCU's percentage interest in the applicable project multiplied by the estimated mineral resources on a 100% basis; (11) Millennium mineral resources as reported by Cameco on their website at https://www.cameco.com/businesses/uranium-projects/smillennium/reserves-resources. Cut-off grades and other assumptions, parameters and methods used not heir website at https://www.crano.group/docs/default-source/orano-doc/groupe/publication-groupe/orano_annual-activity-report_2020_online.pdf?sfvrsn=b8263a0d_27 and converted from tonnes U to pounds U308 and from %U to %U308. Cut-off grades and other assumptions, parameters and methods used to estimate resources are unknown; (13) Christie Lake mineral resources are unknown; (13) Christie Lake mineral resources are unknown; (13) Christie Lake mineral resources are unknown; (13) Christie Lake Uranium Project, Saskatchewan, Canada' with an effective da



SOURCE:

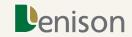
Denison's Annual Information Form dated March 27, 2023.

NOTES:

- (1) CIM definitions were followed for classification of mineral reserves and mineral resources. Mineral resources are not mineral reserves and do not have demonstrated economic viability.:
- (2) Mineral reserves for the Phoenix deposit are reported at the mineral resource cut-off grade of 0.8% U3O8. The mineral reserves are based on the block model generated for the May 28, 2014 mineral resource estimate. A mining recovery factor of 85% has been applied to the mineral resource above the cut-off grade.;
- (3) Mineral reserves for the Gryphon deposit are estimated at a cut-off grade of 0.58% U3O8 using a long-term uranium price of US\$40/lb, and a US\$/CAD\$ exchange rate of 0.80. The mineral reserves are based on the block model generated for the January 30, 2018 mineral resource estimate. The cut-off grade is based on an operating cost of \$574/tonne, milling recovery of 97%, and a 7.25% fee for Saskatchewan royalties (basic royalty plus resource surcharge).;
- (4) Mineral reserves are stated at a processing plant feed reference point and include diluting material and mining losses.;
- (5) See AIF for details of the various cut-off grades used for indicated mineral resources;
- (6) See AIF for details of the cut-off grades used for the inferred mineral resources.

Notes continued below tables.

Capital Structure & Corporate Information



Market Summary⁽¹⁾

Exchanges	TSX: DML NYSE American: DNN
Shares Outstanding	835.4 M
Share Purchase Warrants (Mar.'23 US\$2.25)	39.2M
Share Units	7.8 M
Options	7.8 M
Fully Diluted Shares	890.2 M
DAU (TCV)	
DML (TSX)	
Market Cap @ C\$1.47/share ⁽²⁾	CAD \$1.2 B
Daily Trading Volume ⁽³⁾	1.7M Shares
DNN (NYSE American)	
Market Cap @ US\$1.09/share ⁽²⁾	USD \$911 M
Daily Trading Volume ⁽³⁾	5.4M Shares

Management

David Cates (President & CEO, Director)

Mac McDonald (Exec. VP & CFO)

Kevin Himbeault (VP Operations & Reg. Affairs)

Elizabeth Sidle (VP Finance)

Amanda Willett (VP Legal)

David Bronkhorst (Technical Advisor)

Board of Directors

Ron Hochstein (Non-Executive Chair)

Brian Edgar (Lead Director)

Byeong Min An

David Cates (President & CEO, Director)

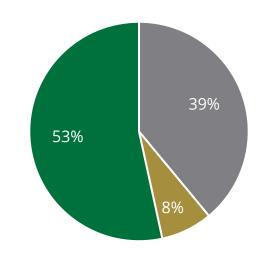
David Neuburger

Laurie Sterritt

Jennifer Traub

Patricia Volker

Shareholders⁽⁴⁾



■ Institutional ■ Insiders ■ Other

(4) Shareholder information is estimated as of the end of Dec. 2022. Information is provided for indicative purposes only. Institutional holdings are estimated based on information available on Bloomberg. Insider holdings are estimated based on applicable filings and includes estimated holdings from entities entitled to appoint a nominee to the Board of Directors. Other holdings are determined as shares outstanding less those reported as institutional and insider holdings. Share ownership is subject to change.

LINKS:

Website: www.denisonmines.com

- ...

Twitter:
<a href="mailto:open:continescont-c

Email: IR@denisonmines.com

- (1) Share capital information as of March 9, 2023 (Q4'2022 MDA).
- (2) Based on shares outstanding above and DML/DNN share prices as of Mar. 31, 2023.
- (3) Average daily trading volume over previous 3 months as of the end of Mar. 2023.